

MLF1005G1R0JTD25













Size		
Length(L)	1.00mm ±0.05mm	
Width(W)	0.50mm ±0.05mm	
Thickness(T)	0.50mm ±0.05mm	
Recommended Land Pattern (A)	0.50mm Nom.	
Recommended Land Pattern (B)	0.40mm Nom.	
Recommended Land Pattern (C)	0.50mm Nom.	

Electrical Characteristics		
Inductance	1μH ±5% at 10MHz	
Rated Current (L Change) [Typ.]		
Rated Current (L Change) [Max.]		
Rated Current (Temperature Rise) [Typ.]		
Rated Current (Temperature Rise) [Max.]	40mA	
DC Resistance [Typ.]	450mΩ	
DC Resistance [Max.]	640mΩ	
Self Resonant Frequency [Min.]	120MHz	
Self Resonant Frequency [Typ.]	290MHz	
Q [Min.]	30	
Q [Typ.]	60	

Other		
Operating Temp. Range (Including Self-Temp. Rise)	-55 to 125°C	
Coldering Method	Reflow	
Soldering Method	Iron Soldering	
AEC-Q200	Yes	
Packing	Punched (Paper)Taping [180mm Reel]	
Package Quantity	10000pcs	
What are for reference only and show exemplary products. ! This PDF document was created based on the data listed on the TDK Corporation website	0.0012g	

! All specifications are subject to change without notice.



MLF1005G1R0JTD25

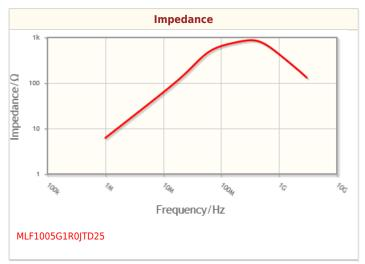


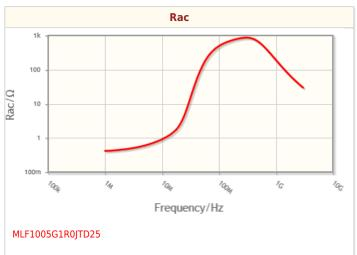


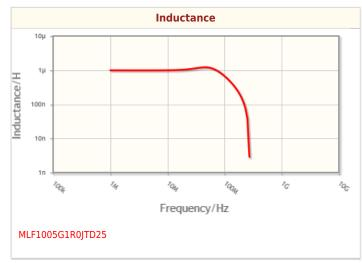


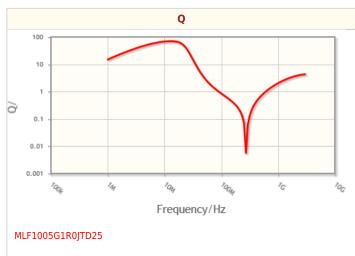


Characteristic Graphs(This is reference data, and does not guarantee the products characteristics.)









[!] Images are for reference only and show exemplary products.

[!] This PDF document was created based on the data listed on the TDK Corporation website.

[!] All specifications are subject to change without notice.



MLF1005G1R0JTD25

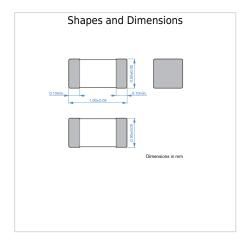


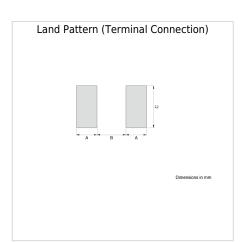






Associated Images





[!] Images are for reference only and show exemplary products. ! This PDF document was created based on the data listed on the TDK Corporation website.

[!] All specifications are subject to change without notice.